Add Required Files to Documents Library

Prepare for the upcoming **NJ TRANSIT ENTRY LEVEL POLICE OFFICER** application process by adding the required files to the Documents Library in your PoliceApp.com account!

The following documents are required to submit your NJ TRANSIT ENTRY LEVEL POLICE OFFICER application:

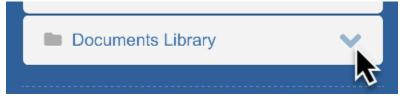
- Updated resume
- Unofficial or official college transcript or copy of degree, if applicable, (must include name of applicant and name of school)
- DD214, if applicable, (long version with discharge information)

Stay ahead of the game and upload these documents to your Documents Library by following the steps below:

- Log in to your PoliceApp.com account at https://www.policeapp.com/Jobs/Candidates/Login/
- 2. Documents Library:
 - a. If logged in on a Laptop/Computer, click Manage & Upload Documents:

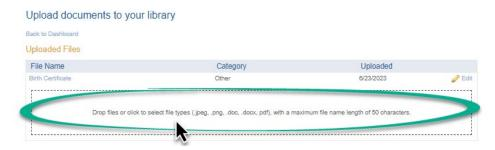


b. If logged in on a Mobile Device, click Documents Library:



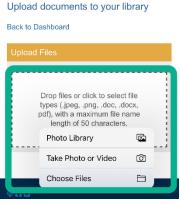
3. <u>Upload Documents:</u>

a. <u>Laptop/Computer</u> – **Drag and drop files or click the file box** to upload your document(s) from your Laptop/Computer:



b. <u>Mobile Device</u> – Click **Upload a file** and then **click the file box** to upload from your mobile device:





4. If you are logged in on a Laptop/Computer, you can assign a category for the file by clicking **Edit**:



5. Type in a title for the document and select a category in the drop-down menu and click Save:

